

ϵ

Model Number

RMS-M

Radar sensor

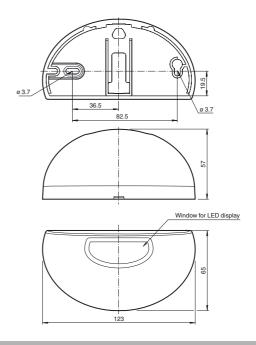
Features

- Microwave motion sensor with basic functionality
- Reliable detection of people and vehicles
- Simplest adjustement of the sensing range
- · Easily programmable

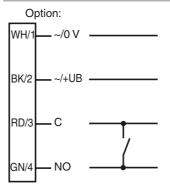
Product information

An effective opening of doors or industrial doors can be achieved very flexibly with the RMS microwave motion sensor series. The RC versions offer remote-controlled adjustment of parameters. Ultramodern microcontroller evaluation technology guarantees a variety of field sizes and universal use even in difficult conditions. An integrated microprocessor with 24 GHzmicrowave technology ensures high reliability even under difficult usage conditions. The sensor also offers two adjustable detection areas and different operating modes, an installation height up to 4 m and operates in a temperature range of -20 ... +60 °C.

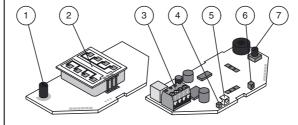
Dimensions



Electrical connection



Indicators/operating means



1	Potentiometer
2	Antenna
3	Terminal
4	IR-transmitter (RC version only)
5	LED (red/green)
6	IR-receiver (RC version only)

7 Programming button

www.pepperl-fuchs.com

Technical data				
General specifications				
Sensing range		broad: 2000x 4500 mm (DxW) at 2200 mm mounting height and 30° tilt angle narrow: 4500x 2000 mm (DxW) at 2200 mm mounting height and 30° tilt angle		
Function principle		Microwave module		
Detection speed		min. 0.1 m/s		
Setting angle		0 40 ° in 5 ° increments		
Operating frequency		24.15 24.25 GHz K-Band		
Operating mode		Radar motion sensor		
Transmitter radiated power (El	RP)	< 20 dBm		
Functional safety related parameters				
MTTF _d		850 a		
Mission Time (T _M)		20 a		
Diagnostic Coverage (DC)		0 %		
Indicators/operating means				
Function indicator		LED red/green		
Control elements		Potentiometer and programming button for setting: Method of connection, dropout time, response time, Interference behavior		
Control elements		sensitivity adjustment		
Electrical specifications				
Operating voltage	U_B	12 36 V DC , 12 24 V AC		
No-load supply current	I ₀	≤ 50 mA at 24 V DC		
Power consumption	P_0	≤ 1 W		
Output				
Switching type		NO/NC		
Signal output		relay		
Switching voltage		max. 48 V AC / 48 V DC		
Switching current		max. 0.5 A AC / 1 A DC		
Switching power		max. 24 W / 60 VA		
De-energized delay	t _{off}	0.2 10 s adjustable (1 sec factory setting)		
Ambient conditions				
Operating temperature		-20 60 °C (-4 140 °F)		
Storage temperature		-30 70 °C (-22 158 °F)		
Relative humidity		max. 90 % non-condensing		
Mechanical specifications				
Mounting height		max. 4000 mm		
Degree of protection		IP54		
Connection		plug-in screw terminals 4-pin , 5 m connecting cable included with delivery		
Material				
Housing		ABS, anthracite		
Mass		120 g		
Dimensions		123 mm x 65 mm x 57 mm		
Suitable series				
Series		RMS		
Approvals and certificates				
CE conformity		2014/53/EU This device can be used in all countries within the		

Operating principle

FCC approval

Microwave sensors are microwave scanners that use the principle of the Doppler radar. The most important requirement for microwave detection is that the object to be detected is moving.

regulations must be observed.

No - Use in North America is not permitted.

The microwave sensors emit microwaves of a defined frequency in order to detect people and large objects moving at speeds between 100 mm/sec and 5 m/sec.

The microwaves emitted by the emitter are reflected back from the ground or other surfaces to the receiver. If there is no motion in the monitored zone, the emitted and reflected frequencies are identical. Nothing is detected. If people, animals or objects are moving in the monitored zone, the reflected frequency changes and therefore triggers a detection.

Microprocessor-controlled motion sensors based on the latest 24 GHz technology provide a high degree of reliability even under difficult operating conditions. The 24 GHz frequency, known as 'K-band,' is reserved by CETECOM for this application area worldwide.

Detection range

Typical applications

- Opening impulse sensor for automatic and industrial doors
- Monitoring approach areas to automatic doors and elevators
- Motion sensor for people and objects
- Impulse sensor for escalators
- Opening impulse sensor for entry doors

Detection area



Accessories

RMS Weather Cap

All-weather hood for RMS series microwave sensors, for ceiling and wall installation

RMS/RaDec Ceiling Kit wh

Ceiling mount kit for radar sensors in the RMS and RaDec Series

Other suitable accessories can be found at www.pepperl-fuchs.com

European Union. In other countries, all applicable national

Installation instructions



Installation height 2200 mm / angle of detection field 30°

Antenna position:





Installation height 2200 mm / angle of detection field 30°

Antenna position:







The detection field can be swivelled in 5 steps from 0 to 40° . The guide plate can be inserted on a slant.

Sensitivity settings

The sensitivity potentiometer can be used to adjust the size of the detection field.



Function display

LED green Ready for operation
LED red Relay active
LED green flashing Command received

LED red flashing Error

LED green/red flashing Initialisation (for about 10 seconds after switching on)