











Model Number

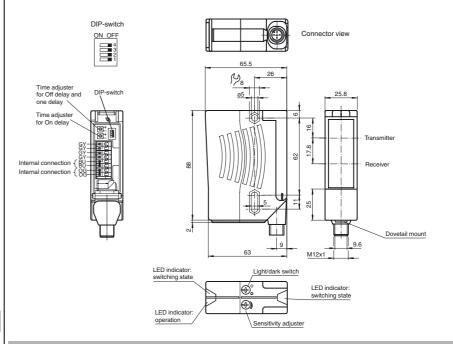
RL28-55-V-Z/47/82b/112

Retroreflective sensor with metal connector M12; 5-pin, 90° convertible

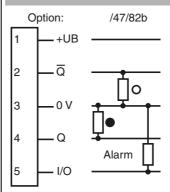
Features

- Foreground suppression, suited to recording of sheet-shrink-wrapped objects
- Ultra bright LEDs for power on, weak signal indication and switching state
- Programmable time function GAN, GAB, IAB and GAN-IAB as double function
- Not sensitive to ambient light, even with switched energy saving lamps
- Waterproof, degree of protection IP67

Dimensions



Electrical connection



- O = Light on
- = Dark on

Pinout

Wire colors in accordance with EN 60947-5-2

(brown) (white) (blue) (black) BN WH BU BK GY

Technical data		
General specifications		
Effective detection range		0 13 m
Reflector distance		0.5 13 m (blind range 0 0.2 m faded out)
Threshold detection range		17 m
Reference target		H85-2 reflector
Light source		LED
Light type		modulated visible red light, 660 nm
Polarization filter		yes
Diameter of the light spot		approx. 220 mm at a distance of 13 m
Angle of divergence		emitter 1.2° receiver 2°
Ambient light limit		80000 Lux
Functional safety related para	meters	
MTTF _d		690 a
Mission Time (T _M)		20 a
Diagnostic Coverage (DC)		0 %
Indicators/operating means		
Operation indicator		LED green
Function indicator		2 LEDs yellow, light up when light beam is free, flash when falling short of the stability control, off when light beam is interrupted
Control elements		sensitivity adjustment (Adjustment to $<$ 25% of the effective operating range) , Light-on/dark-on changeover switch
Electrical specifications		
Operating voltage	U_{B}	10 30 V DC
Ripple		10 %
No-load supply current	I ₀	≤ 40 mA
Output		
Pre-fault indication output		1 PNP, inactive when falling short of the stability control for 10;s immediately inactive if 4 light beam interruptions take place
Switching type		light/dark on, switchable . (selectable, light/dark switching is only activated if the receiver has 'dark on' selected.)
Signal output		2 PNP, complementary, short-circuit protected, reverse polarity protected , open collectors
Switching voltage		max. 30 V DC
Switching current		max. 200 mA
Switching frequency	f	1000 Hz
Response time		0.5 ms
Timer function		ON delay (GAN), OFF delay (GAB), one shot (IAB), ON delay- one shot (GAN-IAB), ON delay-OFF delay (GAN-GAB), programmable adjustment interval 0.02 s 1 s
Conformity		
Product standard		EN 60947-5-2
Ambient conditions		
Ambient temperature		-40 60 °C (-40 140 °F)
Storage temperature		-40 75 °C (-40 167 °F)
Mechanical specifications		
Housing width		25.8 mm
Housing height		88 mm
Housing depth		65.5 mm
Degree of protection Connection		IP67 5-pin, M12 x 1 connector, 90° rotatable
Material		S p, 12 X 1 SOTHIOSON, SS TOTALABIO
Housing		Plastic ABS
Optical face		plastic
Connector		metal
Mass		approx. 100 g
Approvals and certificates		
III approval		E97056 all luc listed alass 2 nawar supply type rating 1

Accessories

OMH-05

Mounting aid for round steel ø 12 mm or sheet 1.5 mm \dots 3 mm

OMH-07

Mounting aid for round steel ø 12 mm or sheet 1.5 mm ... 3 mm

OMH-21

Mounting bracket

OMH-22

Mounting bracket

OMH-MLV11-K

dove tail mounting clamp

OMH-RLK29-HW

Mounting bracket for rear wall mounting

OMH-RL28-C

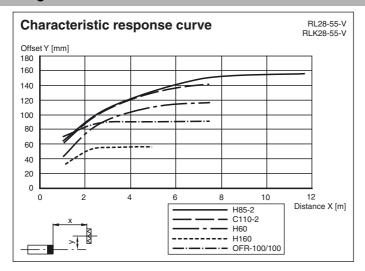
Weld slag cover model

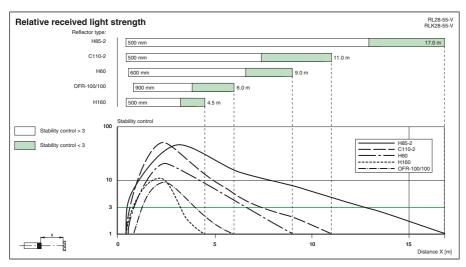
Other suitable accessories can be found at www.pepperl-fuchs.com

UL approval

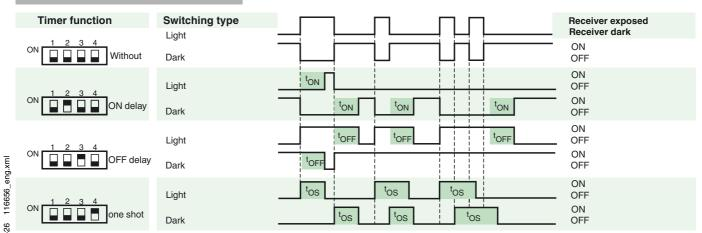
E87056, cULus Listed, class 2 power supply, type rating 1

Curves/Diagrams





Timer functions



Time t_{ON} , t_{OFF} and t_{OS} are adjustable from 0.02 to 1 seconds. The Light-/Dark-Switch (Left, outer switch) is shown in the "Dark ON" position.

Туре	Description	Notes
-Z	OFF delay timer	Adjustable time interval
	one shot timer	(0.02 s - 1 s)
	ON delay timer	
	ON delay timer / OFF delay timer	
	ON delay timer / one shot timer	