









### **Model Number**

### ML4.2-8-H-40-RT/40b/110/115

Background suppression sensor with 2 m fixed cable

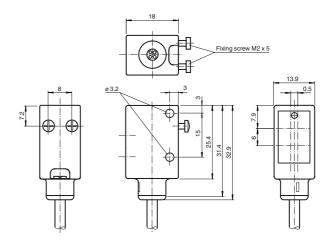
### **Features**

- Precise background suppression
- · Very small black-white difference
- · Small, sharp light spot
- Highly visible LEDs for Power-On, switching status, short-circuit, and undervoltage
- Metal-reinforced fastening holes
- Tamper-proof version with no adjustments
- Push-pull output

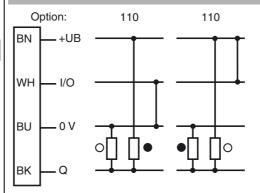
# **Product information**

The ML4.2 series is characterized by a robust, powerful and standard design in a miniature housing. The housing offers IP67/ IP69K degree of protection, a scratch- and chemical-resistant lens, highly visible LEDs and robust all-metal bushings for mounting. Adjustable and tamper-proof sensors are available with a universal push-pull output and an electrical light ON/dark ON switch. The sensors have a high ambient light limit. Reflections from the background are suppressed. The unusually small, sharp light spot and the quick response time offer maximum switching precision on object edges.. Both red and infrared light sources are available. A high-performance fixed focus background suppressor is a useful feature. The sensors are suitable for precise object detection and open up a wide range of application

# **Dimensions**

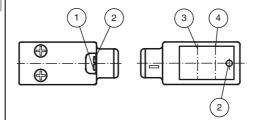


# **Electrical connection**



- O = Light on
- = Dark on

# Indicators/operating means



green	1
ing state yellow	2
	3
	4
	4

### **Technical data General specifications** 10 ... 40 mm Detection range Detection range max. 10 ... 50 mm starts from 50 mm Background suppression Light source modulated visible red light, 660 nm Light type Black/White difference (6 %/90 %) approx. 3 mm approx. 3 mm at 40 mm Diameter of the light spot Angle of divergence approx. 5° Ambient light limit Continuous light 40000 Lux Modulated light 5000 Lux Functional safety related parameters $\mathsf{MTTF}_\mathsf{d}$ 1940 a Mission Time (T<sub>M</sub>) 20 a 0 % Diagnostic Coverage (DC) Indicators/operating means Operation indicator LED green, statically lit Power on , Undervoltage indicator: Green LED, pulsing (approx. 0.8 Hz), short-circuit: LED green flashing (approx. 4 Hz) Function indicator LED yellow: lights when object is detected **Electrical specifications** 10 ... 30 V DC Operating voltage $U_{\mathsf{B}}$ Ripple 10 % No-load supply current $I_0$ < 25 mA Output light/dark on electrically switchable Switching type Signal output Push-pull output, short-circuit protected, reverse polarity protected Switching voltage max. 30 V DC Switching current max. 100 mA ≤ 2.5 V DC Voltage drop $U_{d}$ 1000 Hz Switching frequency Response time 0.5 ms Conformity EN 60947-5-2 Product standard **Ambient conditions** Ambient temperature -20 ... 60 °C (-4 ... 140 °F) -20 ... 75 °C (-4 ... 167 °F) Storage temperature Mechanical specifications Housing width 13.9 mm Housing height 31.4 mm Housing depth 18 mm IP67 / IP69K Degree of protection Connection 2 m fixed cable Material Housing ABS Optical face glass pane **PUR** Cable Mass approx. 50 g Compliance with standards and directives Standard conformity Shock and impact resistance IEC / EN 60068. half-sine, 40 g in each X, Y and Z directions Vibration resistance IEC / EN 60068-2-6. Sinus. 10 -150 Hz, 5 g in each X, Y and Z directions Approvals and certificates CE conformity yes UL approval cULus Listed

### **Accessories**

### OMH-4.1

Mounting Clamp

### OMH-ML6

Mounting bracket

# OMH-ML6-U

Mounting bracket

### OMH-ML6-Z

Mounting bracket

Other suitable accessories can be found at www.pepperl-fuchs.com

**FPEPPERL+FUCHS** 

CCC approval

CCC approval / marking not required for products rated ≤36 V

# **Curves/Diagrams**

