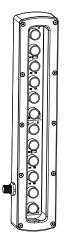
Sealed Linear Array Lights



Datasheet

IP68 Lighting for use with Vision Systems in washdown environments

For the latest technical information about this product, including specifications, dimensions, and wiring, see www.bannerengineering.com/lineararraylights



- Four high-intensity, visible wavelengths, plus IR and UV
- Rugged, waterproof housing, rated IEC IP68
- The following array lengths are available:

290 mm (11.4 in)

435 mm (17.7 in)

580 mm (22.8 in)

- High-power, solid-state LED array; continuous or strobed operation is selectable via sensor software (P4 models) or via hookup
- Optically isolated strobe signal
- Active High or Active Low strobe models available
- Available with 316 stainless steel or nickel-plated aluminum housing
- LEDs directly illuminate target
- Lens angle of ±6.5° on visible and IR models, lens angle of ±5° on UV 395 nm models, reflector cup angle of ±15° on UV 365 nm models
- Three window materials from which to choose: clear acrylic, clear glass, and clear diffusing
- Maintenance-free, rugged construction
- Built-in constant current regulation
- Very even light pattern as close as 76.2 mm (3 in)

Model Key

Light Source	LED Color	Linear Array	Array Length	Housing	Window ¹	Relative Intensity	Intensity Control	Connector
LED	R	LA	290	Α	Р	6 —	X	Q
	R = Red W = White B = Blue G = Green I = IR UV365 = UV UV395 = UV		290 mm 435 mm 580 mm	A = Aluminum SS = Stainless Steel	P = Clear Plastic G = Glass D = Diffuse Plastic		X = Not Adjustable	Q = QD

The following caution applies to UV365 nm models:



CAUTION:

Risk Group 1: UV Emitted from this product.

Minimize exposure to eyes or skin. Use appropriate shielding and eye protection. Risk Group 1 (RG 1) products are safe for most use applications, except for very prolonged exposures where direct ocular exposures may be expected.

- IEC 62471

The following caution applies to UV395 nm models:



14 March 2019

¹ UV365 is only available in models with a glass window.



CAUTION:

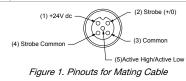
Risk Group 2: UV Emitted from this product.

Eye or skin irritation may result from exposure. Use appropriate shielding and eye protection. Risk Group 2 (RG 2) products generally do not pose a realistic optical hazard if aversion responses limit the exposure duration or where lengthy exposures are unrealistic.

- IEC 62471

Wiring

Wire Purpose	Cable Wire Color ²	Continuous On Mode	Strobed Mode	PresencePlus Pro Controller Terminal Block	
Power Wires	Brown (1)	+24 V dc	+24 V dc	Pin 01 ³	
	Blue (3)	common	common	Pin 02	
Strobe Polarity	Gray (5)	onon	Active Low: open	Pin 02	
Control	Glay (5)	open	Active High: connect to common (Blue wire)		
	Mhito (2)	onon	0 V dc = ON (Active Low) +5 V dc to 24 V dc = OFF (Active Low)	Pin 04	
Strobe Voltage Wires	White (2)	open	0 V dc = OFF (Active High) +5 V dc to 24 V dc = ON (Active High)	FII1 04	
	Black (4)	open	Strobe common	Pin 02	





Note: Connection to earth ground recommended.

Specifications

Supply Voltage and Current

290 mm Models: 24 V dc ± 10% at 1 A maximum 435 mm Models: 24 V dc ± 10% at 1.5 A maximum 580 mm Models: 24 V dc ± 10% at 2 A maximum Strobe Voltage: 5 V dc to 24 V dc

Built-in constant current regulator for LEDs

Use only with a suitable Class 2 power supply (UL) or SELV power supply (CE)

Light Source

LED Color	Wavelength			
Infrared	850 nm			
Red	620 nm to 630 nm			
Blue	465 nm to 485 nm			
Green	520 nm to 535 nm			
White	5000 K to 8300 K			
UV	365 nm			
	395 nm			

Operating Conditions

0 °C to +50 °C (+32 °F to +122 °F)

Connections

Integral 5-pin M12/Euro-style quick disconnect, accessory cordset

Construction

Housing: nickel-plated aluminum or 100% 316 stainless steel, depending

Window: acrylic or glass, depending on model

Mounting
(4) 1/40K"-20 threaded holes in back; brackets available

Useful Life

When operated within specifications, output will decrease less than 30% after 50,000 hours for visible and IR models; 20,000 hours for UV models

Environmental Rating

IEC IP68

Certification



For Banner-supplied wire.

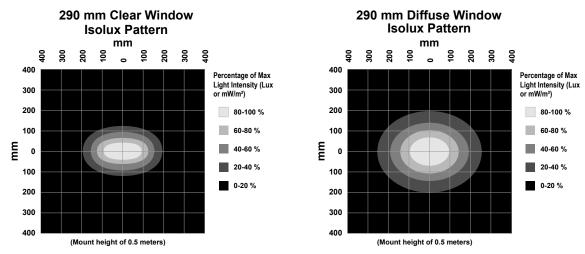
When connecting the light to a *Presence*PLUS Pro controller terminal block, the controller supply must be 24 V dc ± 10%.

Optical Data

Light Characteristic: Clear and Diffuse Window Values shown are typical @ 25°C.

Lighted Length (mm)		Lume	ens	mWatts			
(illin)	Cool White	Green	Red	Blue	IR	UV395	UV365
290	1160	890	550	410	1790	2330	1220
435	1740	1335	825	615	2685	3495	1830
580	2320	1780	1100	820	3580	4660	2440

290 mm Models

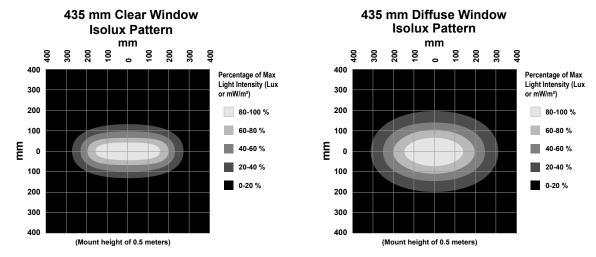


Lux and irradiance values shown are typical at 25 °C and with clear windows; light intensity lowered by 40% on diffuse window models.

Distance (m)	Max Center Beam Lux (lux)				Max Center Beam Irradiance (mW/m²)			Beam Width (m)	
	Cool White	Green	Red	Blue	IR	UV395	UV365 ⁵	Vertical (Spread 13.8°)	Horizontal (Spread 21.4°)
0.25	45,220	34,695	21,441	15,983	69,779	90,830	47,559	0.06	0.09
0.50	23,420	17,969	11,104	8,278	36,139	47,042	24,631	0.12	0.19
1.00	8,930	6,851	4,234	3,156	13,780	17,937	9,392	0.24	0.38

Only available in sealed model with glass window.
Only available in sealed model with glass window.

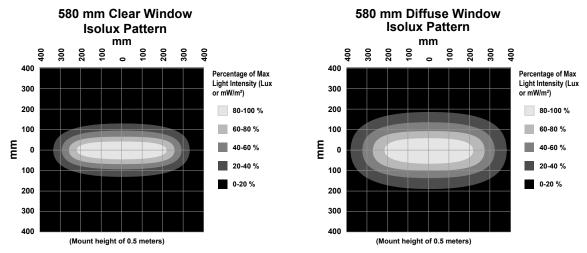
435 mm Models



Lux and irradiance values shown are typical at 25 °C and with clear windows; light intensity lowered by 40% on diffuse window models.

Distance (m)	Max Center Beam Lux (lux)				Max Center Beam Irradiance (mW/m²)			Beam Width (m)	
	Cool White	Green	Red	Blue	IR	UV395	UV365 ⁶	Vertical (Spread 13.8°)	Horizontal (Spread 21.4°)
0.25	45,220	34,695	21,441	15,983	69,779	90,830	47,559	0.06	0.09
0.50	23,420	17,969	11,104	8,278	36,139	47,042	24,631	0.12	0.19
1.00	9,740	7,473	4,618	3,443	15,030	19,564	10,244	0.24	0.38

580 mm Models



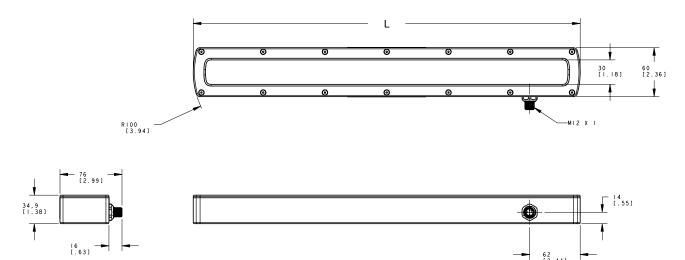
Lux and irradiance values shown are typical at 25 °C and with clear windows; light intensity lowered by 40% on diffuse window models.

Distance (m)	Max Center Beam Lux (lux)				Max Center Beam Irradiance (mW/m²)			Beam Width (m)	
	Cool White	Green	Red	Blue	IR	UV395	UV365 ⁷	Vertical (Spread 13.8°)	Horizontal (Spread 21.4°)
0.25	45,220	34,695	21,441	15,983	69,779	90,830	47,559	0.06	0.09
0.50	23,420	17,969	11,104	8,278	36,139	47,042	24,631	0.12	0.19
1.00	11,550	8,862	5,476	4,082	17,823	23,200	12,147	0.24	0.38

Only available in sealed model with glass window. Only available in sealed model with glass window.

Dimensions

All measurements are listed in millimeters [inches], unless noted otherwise.



Array Length	Length "L"
290 mm	328 mm (12.91 in)
435 mm	474 mm (18.66 in)
580 mm	621 mm (24.45 in)

Accessories

Cordsets

5-Pin Threaded M12/Euro-Style Cordsets									
Model	Length	Style	Dimensions	Pinout (Female)					
MQDC20-506	1.83 m (6 ft)								
MQDC20-515	4.57 m (15 ft)			1 - (20)					
MQDC20-530	9.14 m (30 ft)	Straight	42 Typ. [1.65*] M12 x 1— ø 15 [0.59*]	1 = Brown 2 = White 3 = Blue 4 = Black 5 = Gray					

5-Pin Threaded M12/Euro-Style Cordsets—Stainless Steel Nut									
Model	Length	Style	Dimensions	Pinout (Female)					
MQDC20SS-506	1.83 m (6 ft)			~~2					
MQDC20SS-515	4.57 m (15 ft)			1 - (00)					
		Straight	42 Typ	4 5					
				1 = Brown					
MQDC20SS-530	9.14 m (30 ft)		M12 x 1 —	2 = White					
			ø 15 [0.59"] —	3 = Blue					
				4 = Black					
				5 = Gray					

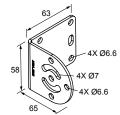
Accessory Brackets

SMBLASRA

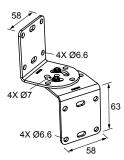
- Right-angle metal bracket
- May be used individually or two used in combination to provide swivel adjustment
- · Brackets and hardware are 316 stainless steel
- Includes: 2 brackets; 4 ¼-20 stainless steel screws (socket drive, button head); 2 stainless steel lock nuts (used only with double brackets); and 2 stainless steel washers (used only with double brackets)

When double-bracket mounting is used, order 2 sets of brackets per light.

Single Bracket:



Double Bracket:



Filters (Optional)

Light filters are available in red, white, blue, green, infrared, and other options. Visit http://www.bannerengineering.com to determine which filter is best for your application and Vision system.

Replacement Windows

Array Length	Clear Glass	Clear Acrylic	Diffuse Acrylic	White Diffuse Acrylic
290 mm	LEDLA290SW-G	LEDLA290SW-P	LEDLA290SCDW-P	LEDLA290SWDW-P
435 mm	LEDLA435SW-G	LEDLA435SW-P	LEDLA435SCDW-P	LEDLA435SWDW-P
580 mm	LEDLA580SW-G	LEDLA580SW-P	LEDLA580SCDW-P	LEDLA580SWDW-P

Banner Engineering Corp. Limited Warranty

Banner Engineering Corp. warrants its products to be free from defects in material and workmanship for one year following the date of shipment. Banner Engineering Corp. will repair or replace, free of charge, any product of its manufacture which, at the time it is returned to the factory, is found to have been defective during the warranty period. This warranty does not cover damage or liability for misuse, abuse, or the improper application or installation of the Banner product.

THIS LIMITED WARRANTY IS EXCLUSIVE AND IN LIEU OF ALL OTHER WARRANTIES WHETHER EXPRESS OR IMPLIED (INCLUDING, WITHOUT LIMITATION, ANY WARRANTY OF MERCHANTABILITY OR FITNESS FOR A PARTICULAR PURPOSE), AND WHETHER ARISING UNDER COURSE OF PERFORMANCE, COURSE OF DEALING OR TRADE USAGE.

This Warranty is exclusive and limited to repair or, at the discretion of Banner Engineering Corp., replacement. IN NO EVENT SHALL BANNER ENGINEERING CORP. BE LIABLE TO BUYER OR ANY OTHER PERSON OR ENTITY FOR ANY EXTRA COSTS, EXPENSES, LOSS OF PROFITS, OR ANY INCIDENTAL, CONSEQUENTIAL OR SPECIAL DAMAGES RESULTING FROM ANY PRODUCT DEFECT OR FROM THE USE OR INABILITY TO USE THE PRODUCT, WHETHER ARISING IN CONTRACT OR WARRANTY, STATUTE, TORT, STRICT LIABILITY, NEGLIGENCE, OR OTHERWISE.

Banner Engineering Corp. reserves the right to change, modify or improve the design of the product without assuming any obligations or liabilities relating to any product previously manufactured by Banner Engineering Corp. Any misuse, abuse, or improper application or installation of this product or use of the product for personal protection applications when the product is identified as not intended for such purposes will void the product warranty. Any modifications to this product without prior express approval by Banner Engineering Corp will void the product warranties. All specifications published in this document are subject to change; Banner reserves the right to modify product specifications or update documentation at any time. Specifications and product information in English supersede that which is provided in any other language. For the most recent version of any documentation, refer to:

For patent information, see www.bannerengineering.com/patents.