

Mini (7/8) 4 pole, Male (Ext.) 0° w/ Cable

TPE 4x16AWG ye UL/CSA, TC-ER

Male straight

7/8"

4-pole

Power cable

USA

without cable sleeves

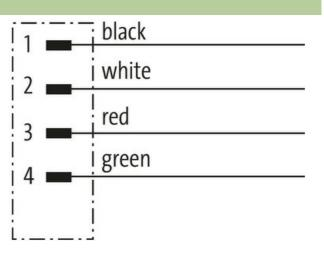
Further cable lengths on request.

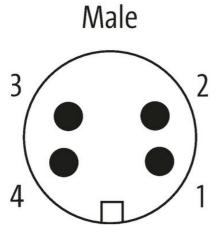
Plastic housings with good resistance against chemicals and oils.

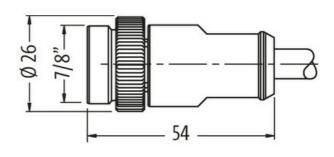
The resistance to aggressive media should be individually tested for your application. Further details on request.

Link to Product









Product may differ from Image



* only for products with UL/CSA approved cable

Form

A4001 Form

Technical Data

The information in this brochure has been compiled with the utmost care.

Liability for the correctness completeness and topicality of the information is restricted to gross negligence. Version: 03/22



stay connected

Operating voltage	max. 600 V AC/DC
Rated surge voltage	4.0 kV
Operating current per contact	max. 9 A
No. of poles	4
LED display	
	no Covery thread 7/0" (recommended torque 1.5 Nm) celf coursing
Locking of ports Compression gland	Screw thread 7/8" (recommended torque 1.5 Nm) self-securing
-	7/8" (SW24)
Protection Material	IP68 inserted and tightened (EN 60529) PUR
Locking material	Zinc die casting, matte nickel plated
General data	Zinc die casting, matte nicker plated
Mounting method	inserted, tightened
Pollution Degree	3
Temperature range	-25+80 °C, depending on cable quality
Cables	
No./diameter of wires	4× 1.5 mm²
Wire isolation	PVC (bk, gn, rd, wh)
Outer Ø	9.0 mm ±5%
Cable identification	U1C
Cable number	U1C
Approval (cable)	UL (AWM-Style 21002/1841), CSA
Cable weight [g/m]	117,7 g
Material (wire)	Cu wire, bare
Resistor (core)	max. 13.2 Ω/km (20 °C)
Single wire Ø (core)	0.16 mm
Construction (core)	65× 0.16 mm (multi-strand wire class 6)
Diameter (core)	4× 1.5 mm²
AWG	similar to AWG 16
Material (wire isolation)	PVC
Wire-Ø incl. isolation	2.6 mm ±5%
Color/numbering of wires	bk, gn, rd, wh
Shield	no
Material (jacket)	TPE
Outer-Ø (jacket)	9.1 mm ±5%
Color (jacket)	yellow
Jacket Color	yellow
chemical resistance	good resistance to oil, gasoline and chemicals
thermal resistance	flame retardant UL, FT4
Nominal voltage	600 V
Test voltage	6 kV spark test
Current load capacity	NEC (National Electric Code)
Temperature range (fixed)	-50+105 °C
Temperature range (fixed)	-50+105 °C
Temperature range (mobile)	-20+90 °C
Temperature range (mobile)	-20+90 °C
Bend radius (fixed)	8× outer Ø
Bend radius (moving)	10× outer Ø
Bend radius (moving)	10× outer Ø
Torsion stress	±90°/m
Material (jacket)	TPE (UL/CSA)
Commercial data	
country of origin	DE

The information in this brochure has been compiled with the utmost care. Liability for the correctness completeness and topicality of the information is restricted to gross negligence. Version: 03/22



customs tariff number	85444290	
EAN	4048879648073	
eClass	27279218	
Packaging unit	1.000	